



Technology that inspires.

Sonata's high style does more than just spark the emotions. It delivers high rewards with innovative design features like the gradient hidden light technology, a sure conversation starter that adds to Sonata's mystique. Sonata's high-tech image is reinforced with LED rear combination lamps and available full-LED front lighting.



Radiator grille / LED daytime running lights (DRL) / LED headlamps (MFR type)



18" Alloy wheels



LED rear combination lamps

Features

From the exterior styling to the luxurious interior, Sonata projects sensuous comfort which served as the guiding concept throughout Sonata's development. And because today's drivers want a smart, personalised experience, Sonata answers the call with a suite of connectivity and convenience features. Whatever your lifestyle, Sonata is the perfect fit that will open the door to a whole new world of driving freedom and pleasure.



Side mirror with electric control & folding



LED high mount stop lamp



Panoramic sunroof



Electronic chromic mirror (ECM)



Full auto air conditioning system



8" LCD touch screen



Seat folding system (6:4 type)



8-way power seats with 2-way lumbar support

My comfort zone.

Like an extension of your body, Sonata has a way of becoming a part of you. The seats comfort and cradle you. All gauges, control knobs and pedals align perfectly with eyes, hands and feet for a sense of complete confidence and total control. The 8" audio unit is compact but highly capable with a menu interface that is designed to be simple and intuitive to operate and provides you with quick and effortless access to all key functions while on the move.



12.3 inch full high resolution LCD cluster / Integrated driving mode (Comfort / Smart / Eco / Sport)



Wireless smartphone charging with temperature sensor and cooling function.



Memory seat with 2 users setting





Power with precision.

The all-new Hyundai Smartstream is the next generation powertrain that enable better fuel efficiency, improved real-world performance, and reduced emissions. Sonata dials it up with an all-new powertrain mated to a six-speed automatic gearbox. Gear selection is controlled by a new Electronic Shift Button (shift-by-wire) selector that makes for safer, more precise and fool-proof gear changes and its smaller footprint clears up valuable space on the centre console. This same push-button convenience is brought to the electronic parking brake which comes with auto-hold that allows the driver to remove his foot from the brake pedal during stops to relax the leg muscles while maintaining brake pressure.



Electronic shift button (Shift-by-wire)



Drive mode selector and auto hold function



Smartstream G2.5

180

Maximum power PS/6,000 rpm

232

Maximum torque Nm/4,000 rpm





Keeping an eye for you.

Sonata's cutting-edge safety features will always have your back. See more with Surround View Monitor, and the Blind Spot View Monitor displays the presence of an unseen vehicle. The BVM's 50-degree field of view far surpasses the coverage of the outside mirror for safer, more confident driving.




Blind spot view monitoring (BVM)



Surround view monitor (SVM)

SVM uses the AV head unit to serve up a 360-degree birds eye view of the car and its surroundings.




Head-up display



Tyres pressure monitoring system (TPMS)

Exterior colors



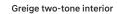
Interior colors

Black interior














Camel two-tone interior









Overall width 1,860 Wheel tread* 1,618



Wheel base Overall length Overall height

1,445

2,840

4,900



Wheel tread*

1,625

Specifications

| Туре | 2.5 Premium |
|------------------------------------|---|
| Drive Train | |
| Engine | Smartstream G2.5 |
| Displacement (cc) | 2,497 |
| Bore x Stroke (mm) | 88.5 x 101.5 |
| Compression Ratio | 10.5:1 |
| Max Power (PS/rpm) | 180 / 6,000 |
| Max Torque (Nm/rpm) | 232 / 4,000 |
| Transmission | 6-Speed Automatic |
| Gear System | Electronic Shift Button (Shift-by-Wire) |
| Drive Mode | 4 (Smart, Comfort, Eco & Sport) |
| Drive System | 2-Wheel Drive |
| Suspension | |
| Front | McPherson Strut |
| Rear | Multi Link |
| Brakes | |
| Front Brake Type | Ventilated Disc |
| Rear Brake Type | Solid Disc |
| Parking Brake | Electronic Parking Brake with Auto Hold |
| Wheels & Tyres | |
| Wheels | Alloy 18" |
| Tyres | 235 / 45 R18 |
| Safety & Security | |
| Airbag | 6 (Driver, Front Passenger, Side) |
| Anti-Lock Brake System (ABS) | Equipped |
| Electronic Stability Control (ESC) | Equipped |
| Hill-Start Assist Control (HAC) | Equipped |
| Brake Assist System (BAS) | Equipped |
| Vehicle Stability Management (VSM) | Equipped |
| Steering | |
| Steering Type | MDPS (Motor Driven Power Steering) |
| Tilt & Telescopic | Equipped |
| Leather Wrapped | Equipped |
| Audio | |
| Audio System | 8" Floating Type Touch Screen with Android Auto™ & Apple CarPlay™ |
| Steering Wheel Audio Control | Equipped |
| Connectivity | USB + Bluetooth |
| | |

| Туре | 2.5 Premium | |
|---|---|--|
| Exterior | | |
| Headlamps | LED (MFR Type) | |
| Rear Combination Lamps | LED | |
| Fog Lamp | Rear | |
| Daytime Running Light | Equipped | |
| High-mounted Stop Lamp | LED | |
| Outside Mirror Electric Control & Folding | Equipped | |
| Outside Mirror Side Repeater | Equipped | |
| Welcome Light | Equipped | |
| Interior | | |
| Seats | Leather | |
| Power Seat | 8-Way plus 2-Way Lumbar Support (Driver), 4-Way (Front Passenger) | |
| Rear Seat Folding System | 6:4 Type | |
| Instrument Cluster | Supervision with 12.3" Full TFT-LCD | |
| Inside Rear View Mirror | Electronic Chromic Mirror (ECM) | |
| Rear Console Air Vent | Equipped | |
| Power Window | 4 Windows + Auto Up/Down with Anti Pinch (Driver and Front Passenger) | |
| Door Central Locking System | Driver Side (with Child & Window Lock) & Passenger Side | |
| Smart Trunk | Equipped | |
| Boot Space (litre) | 510 (VDA) | |
| Comfort & Convenience | | |
| Smart Key with Start Stop Button | Equipped | |
| Auto Cruise Control | Equipped | |
| Head-up Display | Equipped | |
| Paddle Shift | Equipped | |
| Air Conditioning | Dual Zone Full Auto Air Conditioning | |
| Auto Light Control | Equipped | |
| Panoramic Sunroof | Equipped | |
| USB Port | 2 Charging & 1 Connectivity + Charging | |
| Wireless Charging System | Equipped with Temperature Sensor and Cooling Function | |
| Blind Spot View Monitoring | Equipped | |
| Memory Seat | Equipped with 2 Users Setting | |
| Tyres Pressure Monitoring System (TPMS) | Advanced TPMS | |
| Parking Assist System | Front & Rear | |
| Surround View Monitor (SVM) | Equipped | |



Dealer stamp

Authorised Hyundai Dealer

WHEELEX SDN BHD (840274-D)

120A, Jalan Tuanku Antah, Seremban, 70100 Negeri Sembilan Sales Enquiry: 06 – 767 3366 Service Appointment: 06 – 763 3366



HyundaiSeremban

Hyundai Sime Darby Motors Sdn. Bhd. 199101012079 (222391-P)

www.hyundai.com.my









